# Zippie<sup>®</sup> TS

## Tilt-in-Space



- X Tilts in space up to 45° to assist in kids' positioning needs.
- Versatile design meets most functional needs.
- imes Growable in width and depth to last a long, long time.
- imes Crash tested for safe bus transportation.
- imes Sunrise quality for trouble-free dependability.





Crash tested front and rear bus transit securement locations

Width-adjustable strut tube assembly makes growing the chair easy





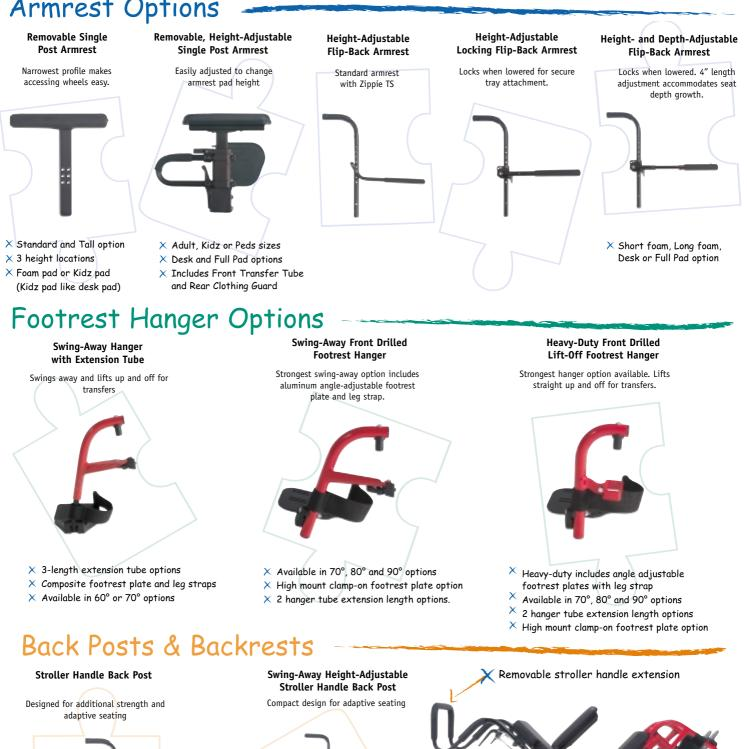
Easily accessible > attendant foot lock

Back post tubes adjust in angle, fold forward for transport, move fore and aft for potential seat depth growth



X Sunrise Medical Transit System is an option on the Zippie TS.

## Armrest Options



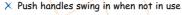


× Low, Medium or Tall post option

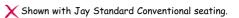
× Posts fold forward for transport

 $\times$  Posts adjust fore and aft for potential growth

imes Removable stroller handle extension available



- imes Push handles adjust 5 <sup>3/4</sup>" in height
- imes Posts move fore and aft for potential growth
- imes Posts fold forward for transport



# Zippie® TS Specifications -----

		~ - · -		
А.	FRONT	SEAL	HEIGHT	

						CASTER					
CASTER FORK	MOUNTING HOLE	5" POLY	5" x 1.5" Semi PNEU	6 PNEU	6" Semi PNEU	6" x 1.5" Semi PNEU	8" PNEU	8" POLY	8" x 1.5" Semi PNEU	8" x 2" PNEU	8" x 2" W/Airless
5.25"	ТОР	16"	n/a	16.5"	16.5"	n/a	n/a	n/a	n/a	n/a	n/a
	ВОТТОМ	17"	17"	17.5"	17.5"	17.5"	18.5"	18.25"	n/a	n/a	n/a
6"	TOP	16.75"	n/a	17.25"	17.25"	n/a	18.25"	18"	n/a	n/a	n/a
	BOTTOM	17.75"	17.75"	18.25"	18.25"	18.25"	19.25"	19"	n/a	n/a	n/a
7"	TOP	17.75"	n/a	18.25"	18.25"	n/a	19.25"	19"	n/a	n/a	n/a
	BOTTOM	18.75"	18.75"	19.25"	19.25"	19.25"	20.25"	20"	n/a	n/a	n/a
8 x 2"	TOP	n/a	n/a	n/a	n/a	n/a	18.5" - 🎺	n/a	18.25"	18"	18"
	BOTTOM	n/a	n/a	n/a	n/a	n/a	19.5"	n/a	19.25"	19"	19"

\* Quoted (calculated) Standard Fork Stem

B. REAR SEAT HEIGHT

				REAR WHEEL					
AXLE BRACKET POSITION	12" PNEU &	16" PNEU &	18" PNEU &	20" PNEU &	20" FP	22" PNEU &	22" FP	24"PNEU &	24" FP
& FRAME HOLE LOCATION	w/Airless	w/Airless	w/Airless	w/Airless	POLY	w/Airless	POLY	w/Airless	POLY
BRACKET UP 1 & 2	n/a	13.25"	14.75"	15.75"	15.75"	16.75"	16.5"	17.5"	17.25"
BRACKET UP 2 & 3	n/a	12.25"	13.75"	14.75"	14.75"	15.75"	15.5"	16.5"	16.25"
BRACKET DOWN 1 & 2	n/a	14.25"	15.75"	16.75"	16.75"	17.75"	17.5"	18.5"	18.25"
BRACKET DOWN 2 & 3	n/a	13.25"	14.75"	15.75"	15.75"	16.75"	16.5"	17.5"	17.25"
12" AXLE PLATE	16.75"	n/a	n/a	n/a	n/a	n/a	n/a	n/a	n/a 🖌
EXTENDED AXLE, DOWN	n/a	13.75"	15.5"	16.25	16.25"	17.5"	17.25"	18.25"	18"

### C. ARM REST HEIGHT

I				Single	-Post										
	Kidz Arm Height-Adjustable					Flip	-Up	Adjustable Loc	king Flip-Up	*Length-Adju	stable Locking				
1	Standard Kid			Peds Arm							•	•		Flip-Up	
		Foam Pad	Desk Pad	Foam Pad	Desk Pad			Foam Pad	Desk Pad	Foam Pad	Desk Pad	Foam Pad 🍠	Desk Pad		
	Min	5.125"	6"	n/a	9.125"	Short	Min	6.5"	n/a	8"	n/a	8"	8.875"		
	Max	6.125"	7"	n/a	14.125"		Max	13.5"	n/a	14"	n/a	14"	14.875"		
	Tall Kidz			Kids A	\rm	Medium	Min	6.5"	n/a	8"	n/a	8"2	8.875"		
N	Min	6.125"	7"	n/a	10.75"		Max	15.5"	n⁄a	16"	n/a	16"	16.875"		
1	Max	7.125"	8"	n/a	15.75"	Long	Min	6.5"	n/a	8"	n/a	8"	8.875"		
	1						Max	17.5"	n/a	18"	n/a	18"	18.875"		

\*Note Short Armrest Pad Length 10" to 14" Long Armrest Pad Length 12" to 16"

ZIPPIE TS

WEIGHT: 29 lbs. (without footrests) WEIGHT CAPACITY: 150 lbs.

ACTUAL MEASUREMENTS MAY VARY ACCORDING TO THE CHAIR CONFIGURATION AND ACCESSORIES. PLEASE CONSULT ORDER FORM FOR COMBINATIONS AND RESTRICTIONS. SPECIFICATIONS SUBJECT TO CHANGE WITHOUT NOTICE.

. FOOTREST HAN	NGER ADJUSTM	ENT RANGE			
TYPE	EXTENSION	FOOTREST PL	ATE TO SEAT TUBE	RAILFOOTREST	PLATE HANGER TOP
RONT DRILLED		MIN	MAX	MIN	MAX
SWING-AWAY					
70°		2.25"	8.25"	2.25"	8.25"
	2"		11"		11"
	4"		13"		13"
80°		2.25"	8.25"	2.25"	8.25"
	2"		11"		11"
	4"		13"		13"
90°		2.25"	8.25"	2.25"	8.25"
	2"		11"		11"
	4"		13"		13"
FRONT DRILLED		MIN	MAX	MIN	MAX
LIFT-OFF					
70°		6.5"	10.5"	6.5"	10.5"
	2"		13.25"	13.25"	
	4"		15.25"		15.25"
80°		7.5"	11.5"	7.5"	11.5"
	2"		14.25"		14.25"
	4"		15.25"		15.25"
90°		2.25"	3.25"	2.25"	3.25"
	2"		11"		11"
	4"		13"		13"
ADJUSTABLE		MIN	MAX	MIN	MAX
SWING-AWAY					
60°	SHORT	12.5"	15.75"	11.5"	15.25"
	MEDIUM	14.5"	17.75"	13.5"	17.25"
	LONG	16.5"	19.75"	15.5"	19.25"
70°	SHORT	12.25"	15.5"	11.75"	15"
• •	MEDIUM	14.25"	17.5"	13.75"	17"
	LONG	16.25"	19.5"	15.75"	19" 🔦

### E. OVERALL WIDTH (With Flip-Up Armrests) FRAME WIDTH MAG/SPOKE WHEEL 10 11 12 13 14 15 16 QUICK-RELEASE AXLES & 18.25" 19.25" 20.25" 21.25" 22.25" 23.25" 24.25" ALUMINUM HANDRIMS

Sunrise Medical • 7477 East Dry Creek Parkway • Longmont, Colorado • 80503 • 800.333.4000 • 303.218.4600 • In Canada: 800.263.3390